Advanced door electronics solutions



Door-actuator drivers

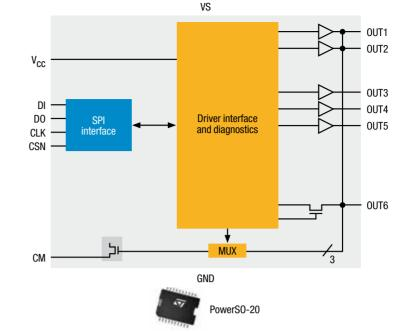
STMicroelectronics' actuator drivers are designed for state-of-the-art automotive door-module applications. Devices are characterized by a scalable actuator-driving concept which includes package and software compatibility to satisfy today's multiplicity of door electronics variants. The actuator drivers support all regular door-module loads such as lock motors, mirror leveling, mirror retract, defroster, and several lighting functions from incandescent bulbs to LEDs, and the control of electrochromic mirror glasses. For high-end cars, a new bridge driver IP has been added to the family to support PWM driven power windows.

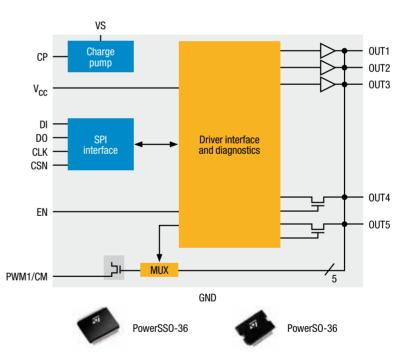
Part number	Package	SPI	Reverse battery supply	PWM	Current monitor	Recovery mode	Heater control R _{oston} , I _{limi})	Programmable HS R _{bS(m)}	LED mode	Bulb/LED control (B _{bS(on)} , I _{LMIT})	Lock control (R _{os(on)} , I _{LMIT})	Deadlock control (B _{bs(on)} , I _{LMIT})	Mirror adjustment (R _{os(en}), I _{LMIT})	Mirror fold (R _{DS(en)} , I _{LMIT})	EC control	External MOSFET control (power windows/H-Bridge)	Additional features
L9949	PowerSO-20	•	-	-	Selected HS 3x	-	100 mΩ 6.3 A	-	-	-	150 mΩ 6 A	-	800 mΩ 1.6 A	-	-	-	-
L9950	PowerSO-36 PowerSSO-36	•	•	2 x PWM	Selected HS 5x	•	100 mΩ 6 A	-	-	4x 800 mΩ 1.5 A	150 mΩ 6 A	300 mΩ 3 A	800 mΩ 1.5 A	300 mΩ 3 A	-	-	-
L9951	PowerSO-36 PowerSSO-36	•	•	1 x PWM	All HS 5x	•	-	-	-	2x 800 mΩ 1.25 A	150 mΩ 7.4 A	200 mΩ 5 A	-	-	-	-	-
L9953XP	PowerSSO-36	•	•	2 x PWM	Selected HS 4x	•	100 mΩ 6 A	-	-	2x 500 mΩ 1.5 A	150 mΩ 6 A	-	800 mΩ 1.5 A	-	-	-	-
L9953LXP	PowerSSO-36	•	•	2 x PWM	Selected HS 4x	•	100 mΩ 6 A	2x 500 mΩ/ 1800 mΩ	2 x	2x 500 mΩ 1.5 A	150 mΩ 6 A	-	1600 mΩ 0.75 A	-	-	-	-
L9954XP	PowerSSO-36	•	•	2 x PWM	Selected HS 4x	•	100 mΩ 6 A	-	-	2x 500 mΩ 1.5 A	-	-	-	-	-	-	-
L9954LXP	PowerSSO-36	•	•	2 x PWM	Selected HS 4x	•	100 mΩ 6 A	2x 500 mΩ/ 1800 mΩ	2 x	2x 500 mΩ 1.5 A	-	-	1600 mΩ 0.75 A	-	-	-	-
L99MM70XP	PowerSSO-36	st Spi	• Active for power Passive for Vreg	3 x PWM	All HS 9x	•	90 mΩ 6 A	1x 600 mΩ/ 1800 mΩ	3 x	3x 600 mΩ 1600 mΩ 1800 mΩ	-	-	1600 mΩ 0.5 A	300 mΩ 3 A	6-bit resolution 1.2 V/ 1.5 V negative discharge	-	VREG: 5 V/ 150 mA LIN 2.1/ SAEJ2602 Time out watchdog INH input
L99DZ70XP	PowerSSO-36	st Spi	•	2 x PWM	All HS 11x	•	90 mΩ 6 A	2x 500 mΩ/ 1800 mΩ	4 x	4x 500 mΩ 1600 mΩ 1800 mΩ	150 mΩ 6 A	300 mΩ 3 A	1600 mΩ 0.75 A	300 mΩ 3 A	6-bit resolution 1.2 V/ 1.5 V	-	-
L99DZ80EP	TQFP64	st Spi	•	4 x PWM internal	All HS 11x	•	100 mΩ 5 A	1x 500 mΩ/ 1600 mΩ 1x 800 mΩ/ 1600 mΩ	4 x	4x 500 mΩ 800 mΩ 1600 mΩ	150 mΩ 6 A	300 mΩ 3 A	1600 mΩ 0.5 A	300 mΩ 3 A	6-bit resolution 1.2 V/ 1.5 V negative discharge	• Adjustable slew rate	Time out watchdog
L99DZ81EP*	TQFP64	st Spi	•	4 x PWM internal	Ali HS 7x	•	-	1x 500 mΩ/ 1600 mΩ 1x 800 mΩ/ 1600 mΩ	4 x	4x 500 mΩ 800 mΩ 1600 mΩ	150 mΩ 6 A	300 mΩ 3 A	-	-	-	• Adjustable slew rate	Time out watchdog

Note: * In development

L9949 features

- One full bridge for 6 A load (R_{DS(on)} = 150 mΩ)
- Three half bridges for 1.6 A load $(R_{DS(on)} = 800 \text{ m}\Omega)$
- One high-side driver for 6 A load (R_{DS(on)} = 100 mΩ)
- Very low current consumption in standby mode
- $(I_s < 6 \,\mu\text{A}, \text{typ. } T_j \le 85 \,^{\circ}\text{C})$
- All outputs short-circuit protected
- All outputs over-temperature protected
- Open load diagnostics for all outputs
- Overload diagnostics for all outputs
- Separated half bridges for door lock motor
- Serial peripheral interface (SPI) to microcontroller
- Current monitor output for high-side drivers OUT1, OUT2 and OUT6
- Undervoltage and overvoltage switch off





L9951XP features

- One half bridge for 7.4 A load $(R_{DS(on)} = 150 \text{ m}\Omega)$
- Two half bridges for 5 A load $(R_{DS(o)} = 200 \text{ m}\Omega)$
- Two high-side drivers for 1.25 A load (R_{DS(on)} = 800 mΩ)
- Programmable soft start function to drive loads with higher inrush currents (> 7.4 A, > 1.25 A)
- - $(I_{s} < 3 \,\mu A, typ. T_{j} \le 85 \,^{\circ}C)$
- All outputs short-circuit protected
- Current monitor output for high-side drivers OUT1, OUT2, OUT3, OUT4 and OUT5
- All outputs over-temperature protected
- Open load diagnostics for all outputs
- Overload diagnostics for all outputs
- PWM control of all outputs
- Charge pump output for reverse polarity protection
- Serial peripheral interface (SPI) to microcontroller
- Undervoltage and overvoltage switch off

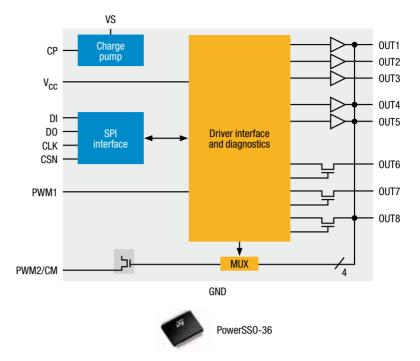
L9953XP features

- One full bridge for 6 A load (R_{DS(on)} = 150 mΩ)
- Three half bridges for 1.5 A load $(R_{DS(m)} = 800 \text{ m}\Omega)$
- One high-side driver for 6 A load (R_{DS(on)} = 100 mΩ)
- Two high-side drivers for 1.5 A load $(R_{DS(on)} = 500 \text{ m}\Omega)$
- Programmable soft start function to drive loads with higher inrush currents (> 6 A, > 1.5 A)
- Very low current consumption in standby mode
 - $(I_{s} < 6 \ \mu A, typ. T_{j} \le 85 \ ^{\circ}C)$
- All outputs short-circuit protected
- Current monitor output for high-side drivers OUT1, OUT4, OUT5 and OUT8
- All outputs over-temperature protected
- Open load diagnostics for all outputs
- Overload diagnostics for all outputs
- Separated half bridges for door lock motor
- PWM control of all outputs
- Charge pump output for reverse polarity protection

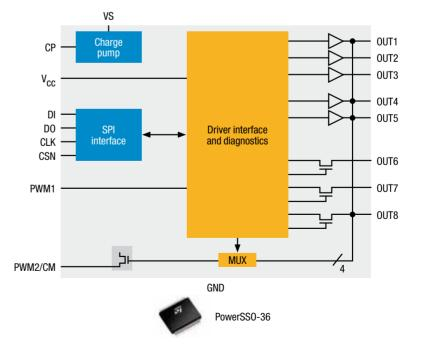
L9953LXP features

- One full bridge for 6 A load (R_{DS(on)} = 150 mΩ)
- Three half bridges for 0.75 A load (R_{DS(on)} = 1600 mΩ)
- One high-side driver for 6 A load (R_{DS(on)} = 100 mΩ)
- Two configurable high-side drivers for up to 1.5 A load ($R_{DS(on)} = 500 \text{ m}\Omega$) or 0.35 A load ($R_{DS(on)} = 1800 \text{ m}\Omega$)
- Programmable soft start function to drive loads with higher inrush currents (> 6 A, > 1.5 A)
- Very low current consumption in standby mode
 - $(I_s < 6 \,\mu\text{A}, \text{typ. } T_j \le 85 \,^{\circ}\text{C})$
- All outputs short-circuit protected
- Current monitor output for high-side drivers OUT1, OUT4, OUT5 and OUT8
- All outputs over-temperature protected
- Open load diagnostics for all outputs
- Overload diagnostics for all outputs
- Separated half bridges for door lock motor
- PWM control of all outputs

- Serial peripheral interface (SPI) to microcontroller
- Undervoltage and overvoltage switch off

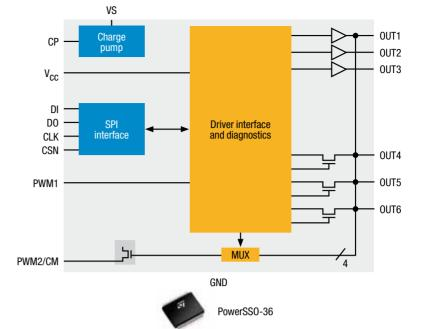


- Charge pump output for reverse polarity protection
- Serial peripheral interface (SPI) to microcontroller
- Undervoltage and overvoltage switch off



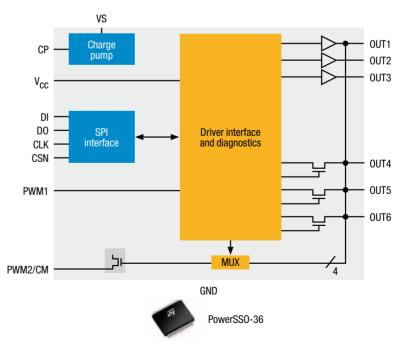
L9954XP features

- Three half bridges for 1.5 A load (R_{DS(on)} = 800 mΩ)
- One high-side driver for 6 A load $(R_{DS(\alpha)} = 100 \text{ m}\Omega)$
- Two high-side drivers for 1.5 A load $(R_{DS(on)} = 500 \text{ m}\Omega)$
- Programmable soft start function to drive loads with higher inrush currents (> 6 A, > 1.5 A)
- Very low current consumption in standby mode (_{is} < 6 μA, typ. T; ≤ 85 °C)
- All outputs short-circuit protected
- Current monitor output for high-side drivers OUT1, OUT4, OUT5 and OUT6
- All outputs over-temperature protected
- Open load diagnostics for all outputs
- Overload diagnostics for all outputs
- PWM control of all outputs
- Charge pump output for reverse polarity protection
- Serial peripheral interface (SPI) to microcontroller
- Undervoltage and overvoltage switch off



- L9954LXP features
- Three half bridges for 0.75 A load (R_{DS(m)} = 1600 mΩ)
- One high-side driver for 6 A load (R_{DS(on)} = 100 mΩ)
- Two configurable high-side drivers for up to 1.5 A load ($R_{DS(on)} = 500 \text{ m}\Omega$) or 0.35 A load ($R_{DS(on)} = 1800 \text{ m}\Omega$)
- Programmable soft start function to drive loads with higher inrush currents (> 6 A, > 1.5 A)
- Very low current consumption in standby mode (I_s < 6µA, typ. T_i ≤ 85 °C)
- All outputs short-circuit protected
- Current monitor output for high-side drivers OUT1, OUT4, OUT5 and OUT6
- All outputs over-temperature protected
- Open load diagnostics for all outputs
- Overload diagnostics for all outputs
- PWM control of all outputs
- Charge pump output for reverse polarity protection

- Serial peripheral interface (SPI) to microcontroller
- Undervoltage and overvoltage switch off



L9950XP features

- One full bridge for 6 A load (R_{DS(on)} = 150 mΩ)
- Two half bridges for 3 A load $(R_{DS(on)} = 300 \text{ m}\Omega)$
- Two half bridges for 1.5 A load (R_{DS(on)} = 800 mΩ)
- One high-side driver for 6 A load (R_{DS(0)} = 100 mΩ)
- Four high-side drivers for 1.5 A load $(R_{DS(on)} = 800 \text{ m}\Omega)$
- Programmable soft start function to drive loads with higher inrush currents (> 6 A, > 1.5 A)
- Very low current consumption in standby mode (I_s < 6 μA, I_{cc} < 25 μA, typ. T_i ≤ 85 °C)
- All outputs short-circuit protected
- Current monitor output for high-side drivers OUT1, OUT4, OUT5, OUT6 and OUT11
- All outputs over-temperature protected
- Open load diagnostics for all outputs
- Overload diagnostics for all outputs
- Separated half bridges for door lock motor

VS Charge СР numn V_{cc} DI D0 SPI **Driver interface** interface and diagnostics CLK CSN PWM1 님 MIIX PWM2/CM GND

PowerSSO-36

 Open load and overcurrent protection and diagnostics for all outputs

PWM control of all outputs

polarity protection

Charge pump output for reverse

- PWM control of all outputs
- Charge pump output for reverse polarity protection

PowerSO-36

Serial peripheral interface (SPI) to

Undervoltage and overvoltage

OUT1

OUT2

OUT3

OUT4

OUT5

OUT6

0UT7

OUT8

OUT9

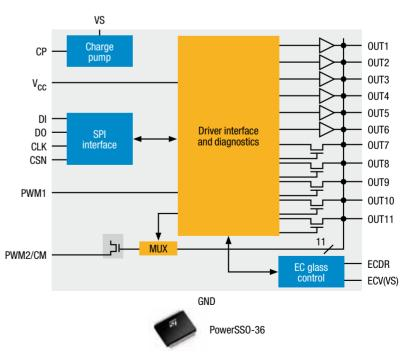
0UT10

0UT11

microcontroller

switch off

 Undervoltage and overvoltage switch off



L99DZ70XP features

- Embedded electrochromic glass control block
- One full bridge for 6 A load (R_{DS(on)} = 150 mΩ)
- Two half bridges for 3 A load $(R_{DS(on)} = 300 \text{ m}\Omega)$
- Two half bridges for 0.75 A load $(R_{DS(on)} = 1600 \text{ m}\Omega)$
- One high-side driver for 6 A load (R_{DS(on)} = 90 mΩ)
- Two configurable high-side drivers for up to 1.5 A load ($R_{DS(on)} = 500 \text{ m}\Omega$) or 0.4 A load ($R_{DS(on)} = 1800 \text{ m}\Omega$)
- Two high-side drivers for 0.5 A load (R_{DS(on)} = 1600 mΩ)
- Programmable soft start function to drive loads with higher inrush currents (> 6 A, > 1.5 A)
- Very low current consumption in standby mode
- $(I_s < 6 \mu A, I_{cc} < 5 \mu A \text{ typ. } T_j \le 85 \text{ °C})$
- All outputs short-circuit protected
 Current monitor output for all
- high-side drivers
- All outputs over-temperature protected

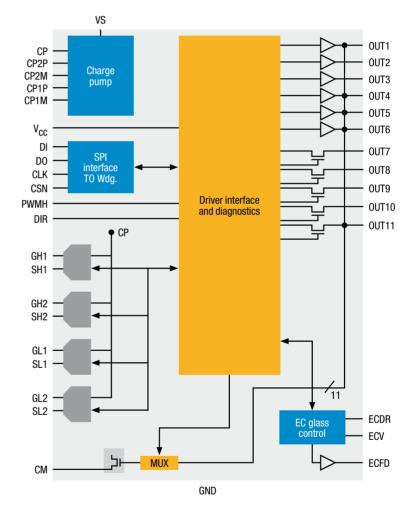
New generation devices: L99DZ80EP and L99DZ81EP

STMicroelectronics' new advanced door-zone driver family offers, as well as the well-known feature set, the possibility to drive 4 external MOSFETs in H-bridge configuration to support PWM driven power window applications. With the embedded, SPI-programmable slew rate control IP for the external MOSFETs, a superior EMC performance is reached that offers a new level of comfort by supporting soft start, soft shutdown and supply-voltage-independent power-window speed.

L99DZ80EP features

- Motor bridge driver for external N-channel MOSFETs in H-bridge configuration used to drive a power window
- SPI adjustable slew rate for the external H-bridge
- Offline open load and short-circuit diagnosis for the external H-bridge
- Direct control of the external H-bridge by DIR and PWM input pins
- Prepared for additional fail-safe path for the external H-bridge
- Time out watchdog with fail-safe functionality
- Embedded electrochromic glass control block
- Negative discharge possibility for the electrochromic glass
- One full bridge for 6 A load $(R_{DS(on)} = 150 \text{ m}\Omega)$
- Two half bridges for 3 A load (R_{DS(on)} = 300 mΩ)
- Two half bridges for 0.5 A load (R_{DS(00)} = 1600 mΩ)
- One high-side driver for 5 A load (R_{DS(on)} = 100 mΩ)
- One configurable high-side driver for up to 1.5 A load ($R_{DS(on)} = 500 \text{ m}\Omega$) or 0.35 A load ($R_{DS(on)} = 1600 \text{ m}\Omega$)
- One configurable high-side driver for up to 0.7 A load ($R_{DS(on)} = 800 \text{ m}\Omega$) or 0.35 A load ($R_{DS(on)} = 1600 \text{ m}\Omega$)
- Two high-side drivers for 0.5 A load (R_{DS(on)} = 1600 mΩ)
- Programmable soft-start function to drive loads with higher inrush currents (> 6 A, > 1.5 A)
- Very low current consumption in standby mode (I_s < 6 μA, T_j ≤ 85 °C)
- All outputs short-circuit protected
- Current monitor output for all high-side drivers
- All outputs over-temperature protected
- Open-load and overcurrent protection and diagnostics for all embedded power output stages

- SPI programmable PWM control of all outputs
- Central 2-stage charge pump
- Control or reverse polarity protection MOSFET
- Undervoltage and overvoltage switch off
- Temperature prewarning and over-temperature shutdown





TQFP64 10x10 with Epad

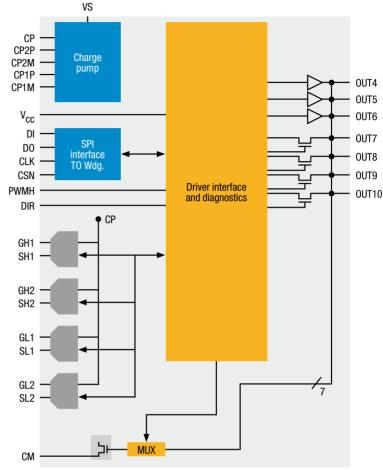
L99DZ81EP features

- Motor bridge driver for external N-channel MOSFETs in H-bridge configuration used to drive a power window
- SPI adjustable slew rate for the external H-bridge
- Offline open-load and short-circuit diagnosis for the external H-bridge
- Direct control of the external H-bridge by DIR and PWM input pins
- Prepared for additional fail-safe path for the external H-bridge
- Time out watchdog
- One full bridge for 6 A load (R_{DS(on)} = 150 mΩ)
- One half bridge for 3 A load $(R_{DS(on)} = 300 \text{ m}\Omega)$
- One configurable high-side driver for up to 1.5 A load ($R_{DS(on)} = 500 \text{ m}\Omega$) or 0.35 A load ($R_{DS(on)} = 1600 \text{ m}\Omega$)
- One configurable high-side driver for up to 0.7 A load ($R_{DS(on)} = 800 \text{ m}\Omega$) or 0.35 A load ($R_{DS(on)} = 1600 \text{ m}\Omega$)
- Two high-side drivers for 0.5 A load (R_{DS(on)} = 1600 mΩ)
- Programmable soft-start function to drive loads with higher inrush currents (> 6 A, > 1.5 A)
- Very low current consumption in standby mode (I_s < 6 μA, T_i ≤ 85 °C)
- All outputs short-circuit protected
- Current monitor output for all high-side drivers
- All outputs over-temperature protected
- Open-load and overcurrent protection and diagnostics for all embedded power output stages
- SPI programmable PWM control of all outputs

VNH7013XP features

- Smart MOSFET module (H-bridge)
- **1**3 mΩ per leg (HS + LS MOSFET)
- Output current: 40 A
- Maximum supply voltage: 72 V
- Embedded thermal sensor: -8 mV/K
- Very low leakage inductance
- 10 V compatible inputs

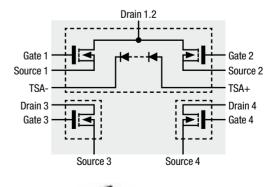
- Central 2-stage charge pump
- Control or reverse polarity protection MOSFET
- Undervoltage and overvoltage switch off
- Temperature prewarning and over-temperature shutdown



GND



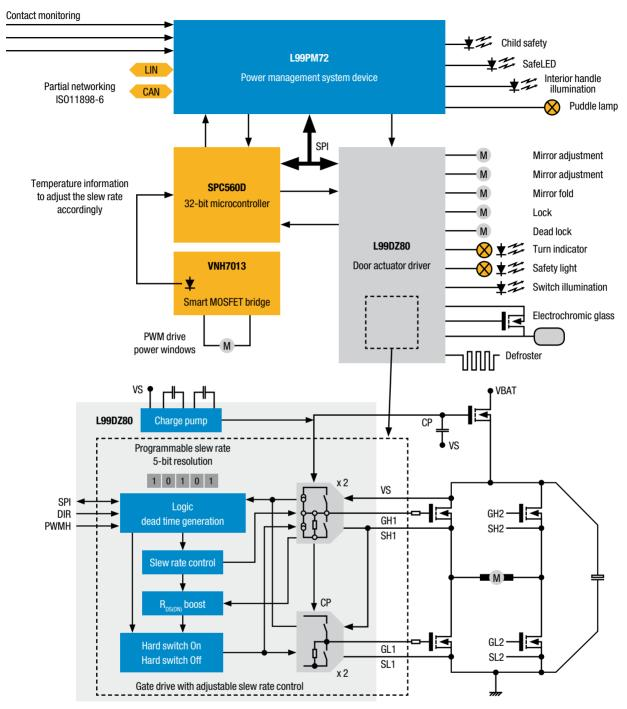






PowerSSO-36 Triple Island

L99DZ80, L99PM72 and VNH7013: The new system solution for state-of-the-art high-end doors supporting PWM power windows and partial networking



L99DZ80/81 door zone driver with embedded H-bridge driver

- Control of 4 external N-channel MOSFETs for PWM driven power window applications
- SPI programmable slew rate control
- R_{DS(on)} boost feature
- Prepared for additional fail-safe path
- Hard switch on/switch off feature
- Passive gate source discharge resistance
- Full R_{DS(on)} of external MOSFETs down to 6 V (supply voltage)
- SPI programmable cross-current protection and drain source monitoring

Mechatronic mirror driver – L99MM70XP

Driving the actuators of today's high-end exterior rear-view mirrors requires many wires, up to 20 cables. Since the mirror joint may have a limited space for the harness, a mechatronic approach using a LIN-bus interface can be the most appropriate way to minimize wiring harness complexity.

The L99MM70 is ST's latest development supporting such a mechatronic approach and offers a flexible and scalable system solution when combined with an STM8A.

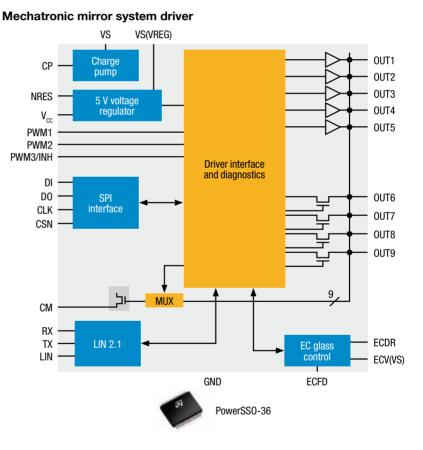
L99PMM70XP features

- 5 V low-drop voltage regulator for microcontroller supply (150 mA)
- Embedded LIN 2.1 (SAEJ2602) transceiver
- Independent control of mirror adjustment motors
- One full bridge for 3 A load (R_{DS(on)} = 300 mΩ)
- Two (three) half bridges for 0.5 A load ($R_{DS(on)} = 1600 \text{ m}\Omega$)
- One low-side driver for 0.5 A load (R_{DS(on)} = 1600 mΩ) used as half bridge with high-side driver for independent mirror axis control
- One configurable high-side driver for up to 1.5 A load ($R_{DS(on)} = 500 \text{ m}\Omega$) or 0.35 A load ($R_{DS(on)} = 1600 \text{ m}\Omega$)
- One high-side driver for 6 A load $(R_{DS(on)} = 90 \text{ m}\Omega)$
- Two high-side drivers for 0.5 A load $(R_{DS(on)} = 1600 \text{ m}\Omega)$
- One high-side driver for 0.5 A load (R_{DS(on)} = 1600 mΩ) to supply an external MOSFET to drive an electrochromic glass
- Programmable soft-start function to drive loads with higher inrush currents (> 6 A, > 1.5 A)
- Embedded electrochromic glass control block
- Negative discharge option for the electrochromic glass
- Very low current consumption modes
 - 12 μA in V_{BAT} standby
 - 45 μA in V_{cc} standby (V_{cc} switched on)
- All outputs short-circuit protected
- Two thermal shutdown thresholds and early temperature warning
- Current monitor output for all highside drivers
- Open-load diagnostic for all outputs
- Overload diagnostic for all outputs
- 3 PWM control inputs for all outputs
- INH input for external wake-up source

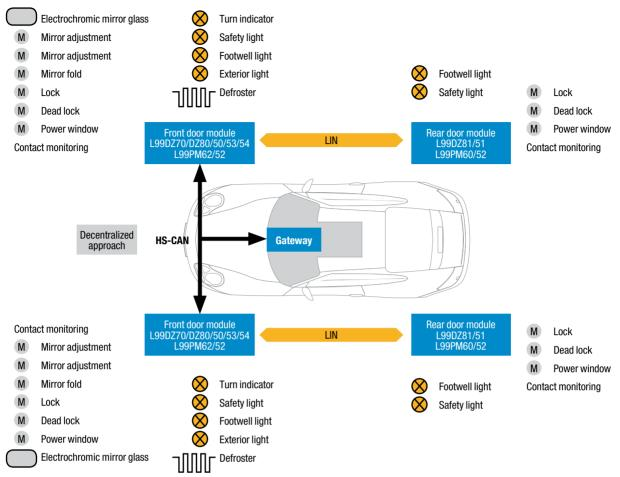
- Time out watchdog with fail-safe functionality
- Programmable V1 reset generator (5 V and 3.3 V)
- Control or reverse polarity protection MOSFET

L99MM70XP

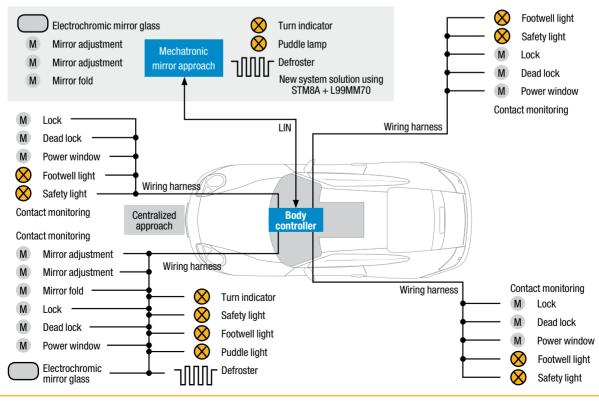
- Undervoltage and overvoltage switch off
- 24-bit SPI interface for mode control and diagnostics
- ST SPI with fail-safe functionality



Typical network topology for decentralized door-module applications



Typical centralized network topology using a mechatronic mirror approach



Power management devices

ST's advanced power management devices contain LIN and HS-CAN physical layers. They enable the application to achieve an ultra-low quiescent current down to 7 μ A, while providing comprehensive fail-safe functionality to satisfy safety requirements for applications such as power window control.

Power management family reference table

Part number	PowerSS0-36	PowerSS0-16	SPI	LIN 2.1	HS CAN ISO 11898-2-5	Partial networking (ISO 11898-6 working document)	V1 regulator	V2 regulator	Window watchdog	Fail-safe output	Contact monitoring inputs	Cyclic contact monitoring	Cyclic wake	Direct drive for high-side drivers	Timers	PWM inputs	V _s /temp monitoring output	Temp monitoring output	High-side drivers	Low-side drivers	Digital outputs	Operational amplifiers	Thermal protection	V _s over/undervoltage detection
L9952GXP	•	-	•	•	-	-	•	•	•	•	4	•	-	-	2	2	-	-	1 x 1 Ω 4 x 7 Ω	2 x 2 Ω	2	2	•	•
L99PM62GXP	•	-	ST SPI	•	•	-	•	•	•	•	3	•	•	-	2	4 x internal	-	-	1 x 1 Ω 4 x 7 Ω	2 x 2 Ω	-	2	•	•
L99PM60J	_	•	ST SPI	•	_	-	•	_	•	•	-	-	-	•	_	Direct drive	•	•	2 x 7 Ω	2 x 2 Ω	_	-	•	•
L99PM72PXP ¹	•	-	ST SPI	•	•	•	•	•	•	•	3	•	•	-	2	4 x internal	-	-	1 x 1 Ω 4 x 7 Ω	2 x 2 Ω	-	2	•	•

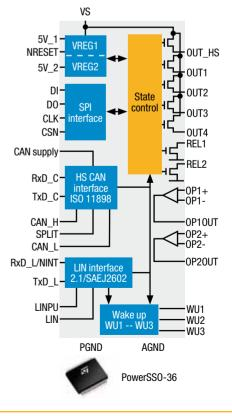
1. in development

L99PM62GXP features

- 5 V low-drop voltage regulator for microcontroller supply (250 mA)
- 5 V low-drop voltage regulator for peripheral supply (100 mA)
- Voltage regulator stable with 220 nF load capacitor
- Very low standby current
 - 12 μA in V_{BAT} standby
 - 51 μA in V1 standby
 - 63 μA in cyclic wake-up (50 ms)
- Programmable window watchdog with fail-safe functionality
- Programmable V1 reset generator
- Programmable timeout interrupt
- Wake-up logic with cyclic contact monitoring
- 3 configurable wake-up inputs
- LIN 2.1 compliant (SAEJ2602 compatible) physical layer
- HS-CAN (ISO 11898-2-5) physical layer
- Separate GND pin for physical layer
- 24-bit SPI interface for mode control and diagnostics
- ST SPI with fail-safe functionality
- 7 output drivers
- **4** high-side drivers for LED or Hall sensor supply ($R_{DS(on)} = 7 \Omega$)
- **1** high-side driver ($R_{DS(on)} = 1 \Omega$)
- 2 low-side relay drivers ($R_{DS(on)} = 2 \Omega$)
- 4 internal PWM timers with phase shift
- All outputs short-circuit and temperature protected
- Two op-amps for GND compatible current sensing
- Temperature warning and thermal shutdown
- Programmable undervoltage and overvoltage switch off

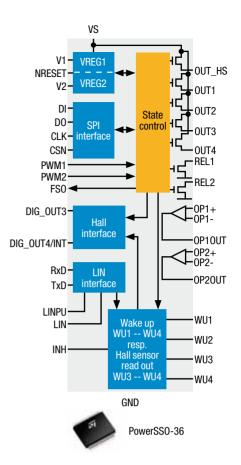
L99PM62(G)XP

Companion chip with embedded HS-CAN and LIN physical layers

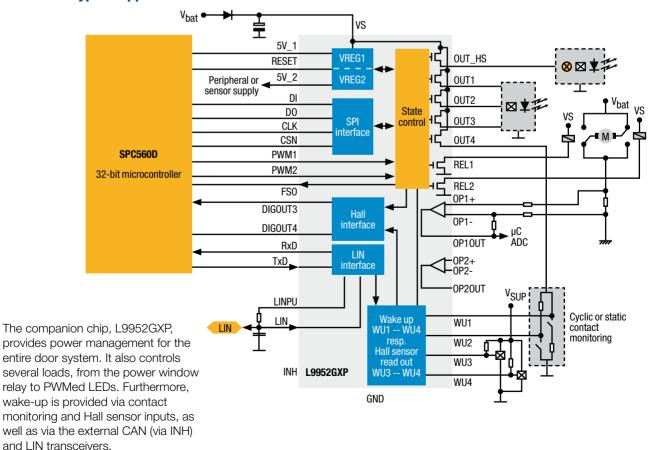


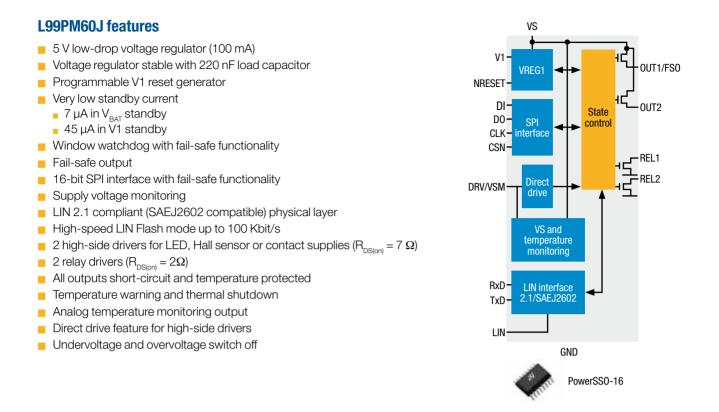
L9952GXP features

- 5 V low-drop voltage regulator for microcontroller supply (250 mA)
- 5 V low-drop voltage regulator for peripheral supply (100 mA)
- Voltage regulator stable with 220 nF load capacitor
- Very low standby current
 - 7 μA in VBAT standby
 - 45 μA in V1 standby
 - 75 μA in cyclic wake-up (50 ms)
- Window watchdog with fail-safe functionality
- Fail-safe output
- Wake-up logic with cyclic contact monitoring
- 4 configurable wake-up inputs
- LIN 2.1 compliant (SAEJ2602 compatible) physical layer
- 7 output drivers
- **4** high-side drivers for LED or Hall sensor supply ($R_{DS(on)} = 7 \Omega$)
- **1** high-side driver ($R_{DS(on)} = 1 \Omega$)
- 2 low side relay drivers ($R_{DS(on)} = 2 \Omega$)
- All outputs short-circuit and temperature protected
- Two op-amps for GND compatible current sensing
- E Temperature warning and thermal shutdown
- Undervoltage and overvoltage switch off

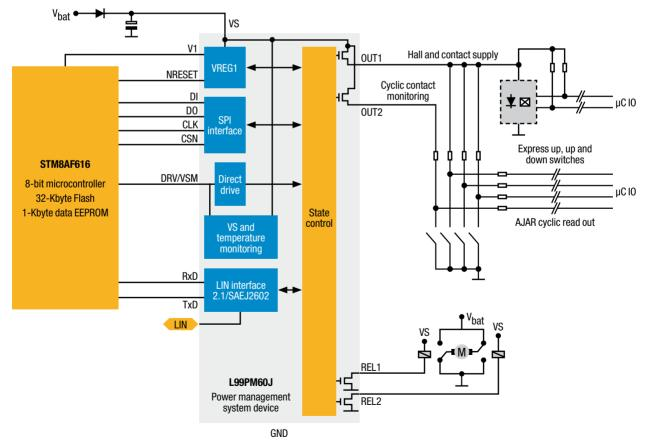


L9952GXP: typical application overview





L99PM60, STM8A: flexible chip set, tailored for mechatronic power window applications



L99PM72PXP – partial networking

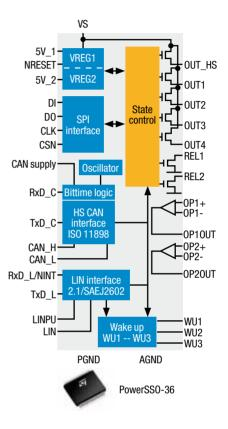
Since a large number of car ECUs are not needed at all times, one field of activity is the partial de-activation of bus systems (partial networking).

A working group consisting of several European carmakers and semiconductor manufacturers has defined a specification standardizing dedicated HS CAN transceivers which support this bus concept.

STMicroelectronics participated actively in this working group and is currently developing the first product, the power management system IC L99PM72PXP.

L99PM72PXP features

- 5 V low-drop voltage regulator for microcontroller supply (250 mA)
- 5 V low-drop voltage regulator for peripheral supply (100 mA)
- Voltage regulator stable with 220 nF load capacitor
- Very low standby current
 - 12 μA in V_{BAT} standby
 - 51 μA in V1 standby
 - 75 µA in cyclic wake-up (50 ms)
- Programmable window watchdog with fail-safe functionality
- Programmable V1 reset generator
- Programmable timeout interrupt
- Wake-up logic with cyclic contact monitoring
- 3 configurable wake-up inputs
- LIN 2.1 compliant (SAEJ2602 compatible) physical layer
- HS-CAN (ISO 11898-2-5) physical layer
- Supports partial networking according to ISO 11898-6 (working document)
- Separate GND pin for physical layer
- 24-bit SPI interface for mode control and diagnostics
- ST SPI with fail-safe functionality
- 7 output drivers
- **4** high-side drivers for LED or Hall sensor supply ($R_{DS(on)} = 7 \Omega$)
- **1** high-side driver ($R_{DS(on)} = 1 \Omega$)
- **2** low-side relay drivers ($R_{DS(on)} = 2 \Omega$)
- 4 internal PWM timers with phase shift
- All outputs short-circuit and temperature protected
- Two op-amps for GND compatible current sensing
- Temperature warning and thermal shutdown
- Programmable undervoltage and overvoltage switch off



Standalone motor bridge drivers

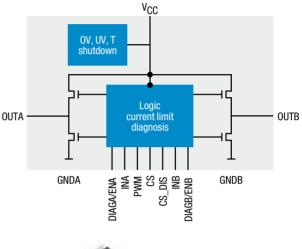
ST's single-package power bridges (VNH2SP30-E, VNH3SP30-E, VNH3ASP30-E and VNH5019-E) are able to support a load current of up to 30 A, making them ideal candidates for standalone semiconductor-driven power window applications. Door locks, door closing assitance or roller sun blind may be driven in standalone configuration using a device from the VNH5xxx half-bridge driver family, housed inside the triple island PowerSSO-36.

All devices support PWM up to 20 kHz to allow soft start up and soft shutdown, increasingly required by the market.

The L99MC6 is a device tailored for standalone mirror adjustment. A key benefit of this circuit is the tiny PowerSSO-16 package, following the trend toward smaller PCB outlines.

VNH3ASP30 - E features

- 40 mΩ per leg
- 20 kHz PWM operation on low side
- Output current: 30 A
- Current sense output
- Current limitation
- 5 V logic level compatible inputs
- Under/overvoltage shutdown
- Thermal shutdown
- Cross-conduction protection
- Low standby power consumption
- Protection against loss of ground and loss of V_{cc}
- Package: MultiPowerSO-30

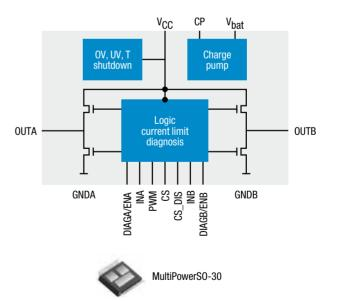






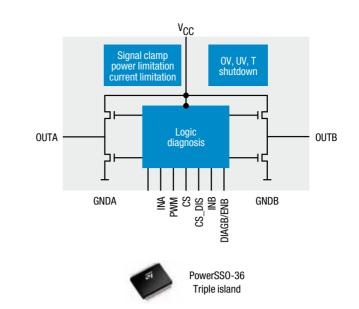
VNH5019A-E features

- 19 mΩ per leg
- 20 kHz PWM operation on low side
- Output current: 30 A
- Charge pump output to control reverse polarity MOSFET
- Current sense output
- Current limitation
- 3 V logic level compatible inputs
- Under/overvoltage shutdown
- Thermal shutdown
- Cross-conduction protection
- Low standby power consumption
- Protection against loss of ground and loss of V_{cc}
- Package: MultiPowerSO-30



VNH5050A-E features

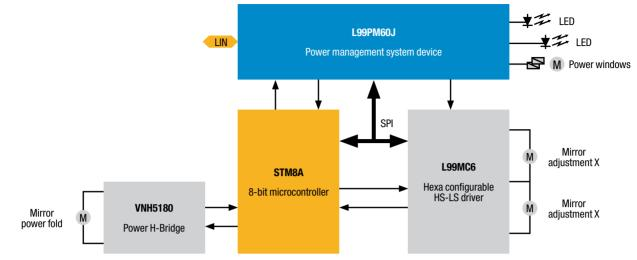
- **5**0 mΩ per leg
- 20 kHz PWM operation on low side
- Output current: 30 A
- Charge pump output to control reverse polarity MOSFET
- Current sense output
- Current limitation
- 3 V logic level compatible inputs
- Under/overvoltage shutdown
- Thermal shutdown
- Cross-conduction protection
- Low standby power consumption
- Protection against loss of ground and loss of V_{cc}
- Package: MultiPowerSO-30



H-bridge family reference table

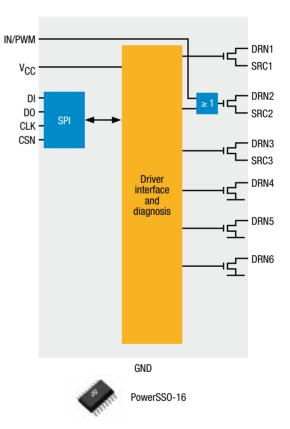
Part number	Deckere		Current	Supply Voltage (V _{cc})					
Part number	Package	$R_{DS(on)}$ max (m Ω)	Limitation(Ilim) typ (A)	min (V)	max (V)				
VN5770AKP-E	S0-28	280	8.5	4.5	16.5				
VN5772AK-E	S0-28	100	18	4.5	36				
VN770K	S0-28	220	10	5.5	36				
VN770KP-E	S0-28	170	9	5.5	36				
VN771K	S0-28	95	9	5.5	36				
VN772K	S0-28	120	9	5.5	36				
VN772KP-E	S0-28	95	9	5.5	36				
VNH2SP30-E	MultiPowerSO-30	19	50	5.5	16				
VNH3ASP30-E	MultiPowerSO-30	42	50	5.5	16				
VNH3SP30-E	MultiPowerSO-30	45	50	5.5	36				
VNH5019A-E	MultiPowerSO-30	18	50	5.5	24				
VNH5050A-E	PowerSSO-36 Triple Island	50	42	5.5	18				
VNH5180A-E	PowerSSO-36 Triple Island	180	12	5.5	18				
VNH7013XP-E	PowerSSO-36 Triple Island	13	na	na	na				

Low-end door module to drive power windows and mirrors



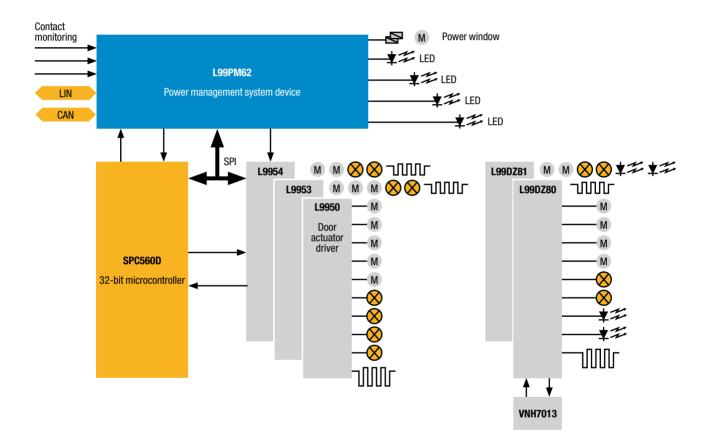
L99MC6 features

- Configurable up to 3 high-side or 6 low-side drivers
- R_{DS(on)} max = 1.0 Ω @ T_i = 25 °C
- Current limit of each output: 0.6 A min
- Direct input for channel 2, configurable for other outputs
- ST SPI interface (16-bit) for data communication and diagnostics
- Diagnosis of open-load detection in off state
- Diagnosis of shorted-load detection in on state
- Programmable bridge, LED, bulb mode
- Logic supply voltage compatible with 3.3 V and 5 V
- Output voltage clamping
- Temperature prewarning and thermal shutdown
- Package: PowerSSO-16



Scalable family approach: L995x and L99DZ8x

- Actuator driver family covering different door variants
 - Medium-end platform approach for L9950, L9953 and L9954
 - High-end platform approach for L99DZ80 and L99DZ81
- Scalable family approach with:
 - Hardware compatibility, pin-to-pin
 - Software compatibility
- Devices can be changed using the same SW
 - Each physical pin/output is controlled by the same SPI bit
 - Each diagnostic data for the same physical pin/output is indicated by the same status bit
- Same PCB can be used for different door variants
 - To be defined at customer line end with the corresponding driver
 - Only 1 PCB to be developed, qualified and maintained by the customer



The actuator driver family L995x (L9950, L9953, L9954) and L99DZ8x (L99DZ80EP, L99DZ81EP) are respectively interchangeable based on a common PCB layout and wiring. A unique PCB design may thus be used for the entire door module for a car. Even for software driving via the SPI interface, a modular structure, valid for all actuator drivers, may be developed.



© STMicroelectronics - January 2012 - Printed in United Kingdom - All rights reserved The STMicroelectronics corporate logo is a registered trademark of the STMicroelectronics group of companies All other names are the property of their respective owners



For more information on ST products and solutions, visit www.st.com